

# X-HS DKH DATA SHEET

Suspended ceiling fastener

**DX Kwik technique** 



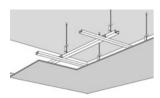


# X-HS DKH Threaded rod hangers (DX Kwik technique)

Product info	
Product description	
Designation	Features
X-HS DKH	<ul> <li>Enhanced load capacity due to deep embedment</li> <li>Suitable for use on hard or tough concrete, e.g. renovation jobs on older concrete.</li> <li>With the DX Kwik technique – fastenings are driven into a small pre-drilled hole, increasing the stick rate to almost 100% while protecting the base material from spalling.</li> <li>Peace of mind – European Technical Assessment (ETA) approved system for suspended ceilings.</li> <li>Suitable for threaded rod ceiling hangers.</li> </ul>

# **Application conditions**

# **Applications**



Suspended ceiling

Suspended ceiling Hanger type: Threaded rod

#### Base materials



Concrete

# Load conditions



Static/ quasi static

#### Environmental conditions



Dry indoor



# **Approvals**

# Approvals and certificates

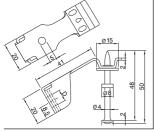
Authority	Approval/certificate	Date of issue
Deutsches Institut	ETA-22/0587	24/07/2023
für Bautechnik (DIBt)		
Document Technique	3.1/24-1087_V1	18/09/2024
d'Application (DTA)		



 Not all information presented in this product data sheet might be subject to approval/certificate content. Please refer to approval/certificate for further information.

#### **Product info**

#### **Dimensions**



X-HS M6 DKH 48 P8S15 X-HS M8 DKH 48 P8S15

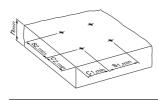
X-HS M10 DKH 48 P8S15



Material specification and material properties						
Designation	Element		Material		Standard	
X-HS M6, X-HS M8, X-HS M10	Ceiling hanger		DX 51D+ZA130		EN 10346	
Designation	Element		Material	Coating	Minimum coating thickness t <sub>c</sub> [µm]	Hard- ness [HRC]
X-DKH 48 P8S15	Nail		Carbon steel	Zinc	5	58
Element	Material	St	andard	Coating	Minimum coating thickness t <sub>c</sub> [µm]	Diameter [mm]
Steel washer	DC 01 C390	ΕN	N 10139	Zinc	10	15
Plastic washer	Propylene	_		_	-	8

# **Application requirements**

Base material properties and fastener positioning in base material



Base material	Concrete
Concrete class	C20/25 - C50/60
Base material thickness h <sub>min</sub> [mm]	100
Edge distance c <sub>1,min</sub> , c <sub>2, min</sub> [mm]	150
Spacing s <sub>1, min</sub> , s <sub>2, min</sub> [mm]	100



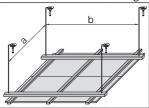
#### Performance data

#### Single point loads

	1	T	Ι
Designation	Hanger type	Characteristic	Recommended
		resistance under	tension load
		tension load	
		N <sub>Rk</sub> [kN]	N <sub>rec</sub> [kN]
X-HS M6 DKH 18 P8S15	Threaded rod: M6	1.8	0.86
X-HS M8 DKH 18 P8S15	Threaded rod: M8	1.8	0.86
X-HS M10 DKH 18 P8S15	Threaded rod: M10	1.8	0.86

#### System loads

Maximum allowable ceiling weight [kN/m²]



# Hanger spacing b [mm]

# Carrying channel/ spacing a [mm]

	500	600	700	800	900	1000	1100	1200
500	1.60	1.33	1.14	1.00	0.88	0.80	0.72	0.66
600	1.33	1.11	0.95	0.83	0.74	0.66	0.60	0.55
700	1.14	0.95	0.81	0.71	0.63	0.57	0.51	0.47
800	1.00	0.83	0.71	0.62	0.55	0.50	0.45	0.41
900	0.88	0.74	0.63	0.55	0.49	0.44	0.40	0.37
1000	0.80	0.66	0.57	0.50	0.44	0.40	0.36	0.33
1100	0.72	0.60	0.51	0.45	0.40	0.36	0.33	0.30
1200	0.66	0.55	0.47	0.41	0.37	0.33	0.30	0.27



- Allowable ceilings weights are calculated based on a maximum recommended hanger load of 0.4 kN.
- The eccentric load introduction into the fastener is already considered in these load values.
- Fastening of redundant non-structural components (details see ETA-22/0587).



#### Stick rate estimation



_	Designation	Soft/standard	Tough
		concrete	concrete
	X-HS DKH	100 %	100 %



- The stick rate indicates the percentage of nails that were driven correctly to carry a load.
- Stick rate can vary from the above values depending on job site conditions.

#### System recommendation

System recommendation for fastening collated nails with powder-actuated tools

Designation	Powder-actuated tool		
X-HS DKH			

■ = recommended □ = feasible

# Cartridge recommendation

Base material	Cartridge color (tool power level)		
	Tool type:	Tool type:	
	DX 6 F8	DX 5 F8, DX 460 F8	
Cartridge type: 6.8/11 M10		Cartridge type: 6.8/11 M10	
	for DX 6		
Soft/standard concrete	titanium ■ (6-8),	red ■, black ■	
Sort/standard concrete	black <b>■</b> (7-8)	Ted , black	
Tough concrete	titanium ■ (4-7)	yellow <mark></mark> , red ■	

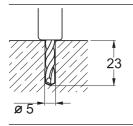


- Tool power level adjustment by setting tests on site (see chapter quality assurance).
- For more details, please refer to the chapter Accessories and consumables compatibility in the Direct Fastening Technology Manual (DFTM).



#### Installation recommendation

#### Pre-drilling



Base material	Concrete
Concrete class	C20/25 - C50/60
Nominal diameter of drill bit [mm]	5
Cutting diameter of drill bit d <sub>cut</sub> [mm]	5.4
Depth of pre-drilling [mm]	23
Drill bit	TX-C 5/23,
	TX-C 5/23B

# **Quality assurance**

# Fastening inspection

Hanger type	Designation	Fastener stand-off
		h <sub>NHS</sub> [mm]
	X-HS M6 DKH18P8S15	
	X-HS M8 DKH18P8S15	6– 10
	X-HS M10 DKH48P8S15	
hnhs		
Threaded rod		



- Visible setting failures must be replaced with a new fastener, not in the same hole.
- These are abbreviated instructions which may vary by application. Always review/ follow the instructions accompanying the product.

# Fastener program

#### Item no. and description

Designation	Item no	Description
X-HS M6 DKH18P8S15	299696	
X-HS M8 DKH18P8S15	299697	Hybrid ceiling hanger
X-HS M10 DKH48P8S15	299698	